Hydraulic Water Level Controller - HLC-050

Function

The hydraulic water level controller consists of a hydraulic float switch and an automatic fill valve which is activated when the water goes below the set point. This particular water level controller does not require electric power supply.

9 0000Sh)

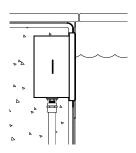
Specifications

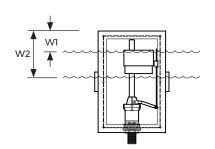
Materials

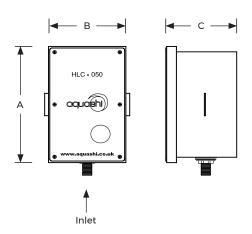
Stainless steel 316

Connection Type

Male thread







Model No.	Inlet	Max. Height	Min. Height	A	B	C
	(BSP)	W1 (mm)	W2 (mm)	(mm)	(mm)	(mm)
HLC-050	1/2"	50	115	92	85	80

The information contained in this drawing is the sole property of Aquashi. Any reproduction in part or as a whole without the written permission of Aquashi is prohibited. Aquashi reserves the right to update all designs, specifications and data sheets without prior notice.



AQUASHI.CO.UK PG.1/1

Rev. 0