Precision Jet - PJS Series

Function

The precision jet produces a solid, non-aerated clear stream of water. It is an excellent choice for accenting sculptre, producing archway patterns or when mounted on spray rings or manifolds, creating distinct water feature of precise definition and shape.

Water level independent.



Materials

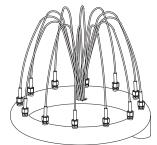
Cast Bronze and Brass w/ integratal swivel connection

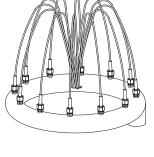
Connection type

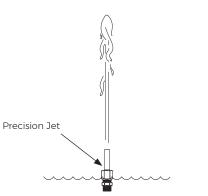
Male thread

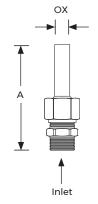
Swivel angle

15°









Model No.	Inlet (BSP)	Nozzle Height A (mm)	Orifice Ox (mm)	Spray Height (m)	0.5	1	1.5	2	2.5	3	4	5	6
PJS-012	1/8"	43	3	Flow (LPM)	0.7	1.2	2	2.8	3.7	4.3			
				Head (m)	0.9	1.8	2.5	3	3.8	4.7			
PJS-025	1/4"	53	4	Flow (LPM)	1.5	3	5	5.6	6.5	7.2			
				Head (m)	1	1.7	3.1	4.2	5	5.1			
PJS-037	3/8"	53	4.8	Flow (LPM)	4	6	7	8	9	10	12		
				Head (m)	1	1.7	2.3	3	3.7	4.5	5.6		
PJS-050	1/2"	87	6.5	Flow (LPM)	8	11	14	15	18	20	25	30	
				Head (m)	0.8	1.5	2.2	2.9	3.6	4.2	5.3	6.5	
PJS-075	3/4"	91	9	Flow (LPM)	15	20	25	30	32	35	38	48	
				Head (m)	0.9	1.5	2.1	3	3.5	4.5	5.5	6.5	
PJS-100	1"	114	14	Flow (LPM)	35	45	55	60	70	75	95	115	
				Head (m)	1	1.5	2.2	2.8	3.5	4.6	6	7.6	
PJS-150	1-1/2"	165	20	Flow (LPM)	60	88	110	135	150	155	185	210	240
				Head (m)	0.8	1.2	1.8	2.5	3	4	5.1	6.9	8

Presicion Jet	PJS Series	Model No. PJS	Rev. 1

The information contained in this drawing is the sole property of Aquashi. Any reproduction in part or as a whole without the written permission of Aquashi is prohibited. Aquashi reserves the right to update all designs, specifications and data sheets without prior notice.



AQUASHI.CO.UK PG. 1/1