Water Bowl

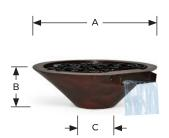
Function

Decorative Water Bowls are made with concrete, metal or copper. Designed to have its waterfall flow on to a pool, fountain or pond. Only require low water flow.

Specifications

Water flow69 lpm per bowl

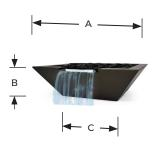




Model No.	Description	Bowl Material	A (mm)	B (mm)	C (mm)
WBCON31ESS	31" Concrete Essex	GFRC	787	254	254
WBCON36ESS	36" Concrete Essex	GFRC	914	292	254
WBCON48ESS	48" Concrete Essex	GFRC	1219	381	356
WBMET31ESS	31" Metallic Essex	Metallic	787	254	254
WBCOP31ESS	31"Copper Essex	Copper	787	254	254
WBCOP36ESS	36"Copper Essex	Copper	914	292	254
WBCOP48ESS	48"Copper Essex	Copper	1219	381	356



Description	Bowl Material	A (mm)	B (mm)	C (mm)
30" Concrete Legacy	GFRC	762	305	381
36" Concrete Legacy	GFRC	914	381	431
31" Metallic Legacy	Metallic	787	305	381
30"Copper Legacy	Copper	762	305	381
31"Copper Legacy	Copper	787	305	381
36"Copper Legacy	Copper	914	381	431
	30" Concrete Legacy 36" Concrete Legacy 31" Metallic Legacy 30"Copper Legacy 31"Copper Legacy	Description Material 30" Concrete Legacy GFRC 36" Concrete Legacy GFRC 31" Metallic Legacy Metallic 30"Copper Legacy Copper 31"Copper Legacy Copper	Description Material (mm) 30" Concrete Legacy GFRC 762 36" Concrete Legacy GFRC 914 31" Metallic Legacy Metallic 787 30"Copper Legacy Copper 762 31"Copper Legacy Copper 787	Description Material (mm) (mm) 30" Concrete Legacy GFRC 762 305 36" Concrete Legacy GFRC 914 381 31" Metallic Legacy Metallic 787 305 30"Copper Legacy Copper 762 305 31"Copper Legacy Copper 787 305



Model No.	Description	Bowl Material	A (mm)	B (mm)	C (mm)
WBCON30COR	30" Concrete Corinthian	GFRC	762x762	254	432x432
WBCON36COR	36" Concrete Corinthian	GFRC	914x914	305	508x508
WBMET29COR	29" Metallic Corinthian	Metallic	737x737	229	432x432
WBCOP29COR	29"Copper Corinthian	Copper	737x737	229	432x432
WBCOP31COR	31"Copper Corinthian	Copper	787x787	254	432x432
WBCOP36COR	36"Copper Corinthian	Copper	914x914	305	508x508

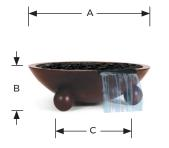
Water Bowl	WB Series	Model No. WB	Rev. 0
------------	-----------	--------------	--------

The information contained in this drawing is the sole property of Aquashi. Any reproduction in part or as a whole without the written permission of Aquashi is prohibited. Aquashi reserves the right to update all designs, specifications and data sheets without prior notice.




AQUASHI.CO.UK PG. 1/2

Water Bowl




Model No.	Description	Bowl Material	A (mm)	B (mm)	C (mm)
WBCON32BILT	32" Concrete Biltmore	GFRC	813	229	457

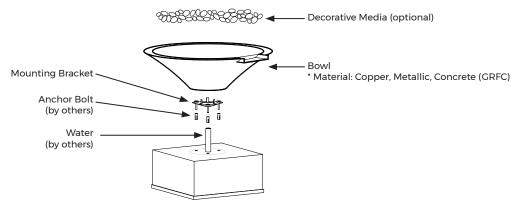
Surface Finish (Bowl):







Water Feature Bowl Parts:



Decorative Media



Lava Rock Size: 50mm to 127mm



Tumbled Lava Rock Size: 25mm to 38mm



Turquoise blue Fire Glass Size: 10mm to 25mm



Chestnut Fire Glass Size: 10mm to 25mm



Aqua Blue Fire Glass Size: 10mm to 25mm

Water Bowl WB Series Model No. WB Rev. 0

The information contained in this drawing is the sole property of Aquashi. Any reproduction in part or as a whole without the written permission of Aquashi is prohibited. Aquashi reserves the right to update all designs, specifications and data sheets without prior notice.



AQUASHI.CO.UK PG. 2/2